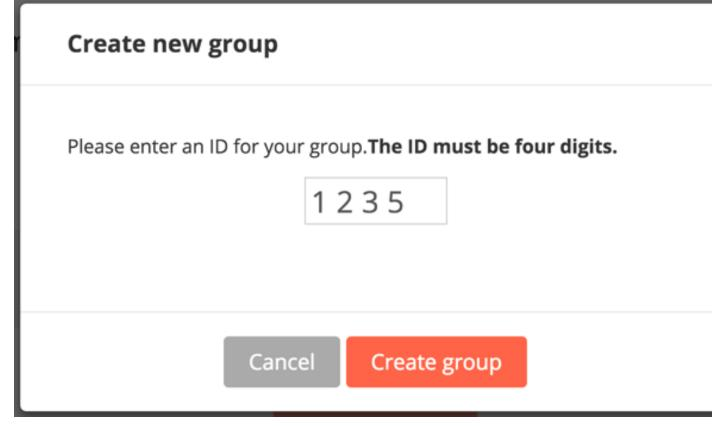
My tests Archive Demo tests November 2015 Image: Comparison of the started 2 days ago Image: Comparison of the started 2

Click on the "Click here to get ready" button to start the exam:

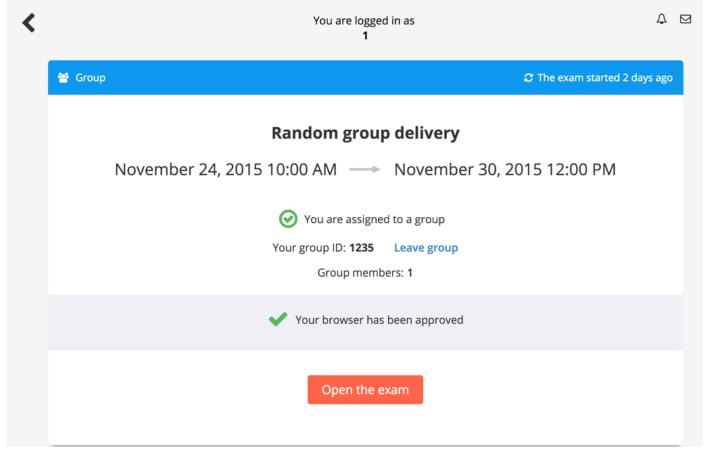
The student must choose either to "Join existing group" or "Create new group". She has to communicate with her fellow group members outside of the system to decide the members of the group and if the group has been created or not. If the group is not created yet, click on the "Create new group" link:

😁 Group	$oldsymbol{\mathcal{C}}$ The exam started 2 days ago
Random group delivery	
November 24, 2015 10:00 AM 🛛 — November	⁻ 30, 2015 12:00 PM
This is a group exam where you must assign yoursel	
Your browser has been approved	
Open the exam	

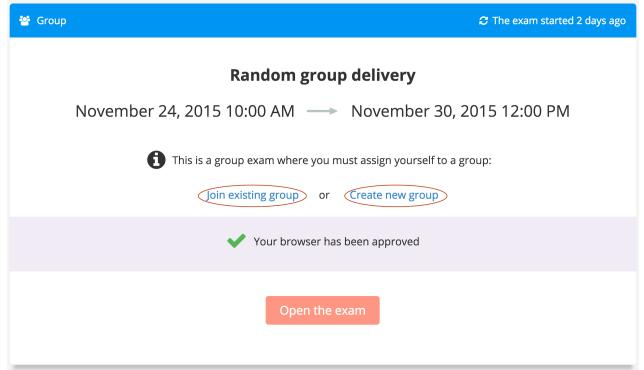
Enter an ID for your group, and click "Create group":



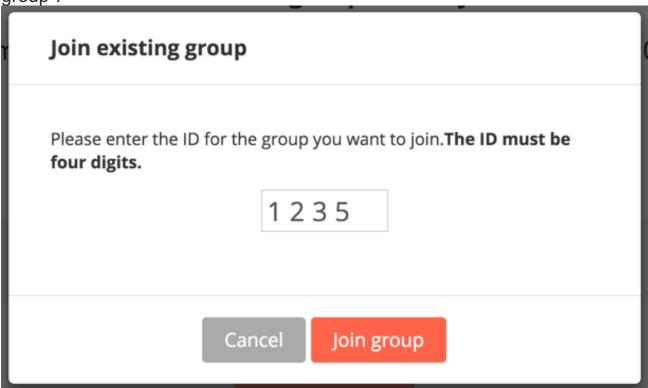
The group is now created, the student is assigned to the group, and is ready to start the exam:



The next student logging in wil now be able to join this group or create a new group. To join one of the created groups, click on the "Join excisting group" link:



The students must keep track of the group ID themselves. The student must enter the ID for the group she wants to join and then click "Join group":



-	Group
	Croap

Random group delivery	
November 24, 2015 10:00 AM> November 30, 2015 12:00 PM	
You are assigned to a group	
Your group ID: 1235 Leave group	
Group members: 1, 2	
Vour browser has been approved	
Open the exam	